

for unrebated heavy-duty doors with claddings up to 20 mm on both sides



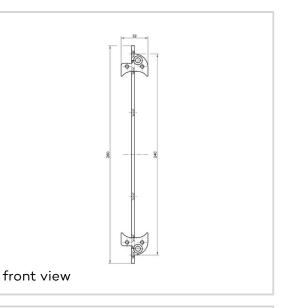
Technical data

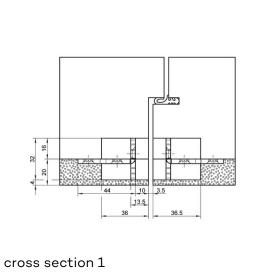
Property	Value
Load capacity	120,0 kg

Notes

The load capacity mentioned above refers to the use of 2 hinges per door leaf (1 x 2 m), for detailed information please look at the chapter "technical information".

The cladding must be excluded in the hinge area.





Combinations

TE 640 3D

Item versions

Finish	blue galvanized (SW 010)
VPE	pack of 10
DIN	DIN right and left hand

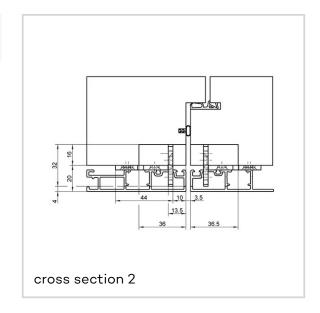
03.10.2023 © SIMONSWERK GmbH

Despite the utmost care taken in the preparation of this data sheet, we cannot accept any liability for printing errors

or mistakes.

TECTUS - TE 640 3D BW/20

Article number EAN 5 401481 0 01006 4015471122935



03.10.2023 © SIMONSWERK GmbH

Despite the utmost care taken in the preparation of this data sheet, we cannot accept any liability for printing errors